BUTLER COUNTY ENGINEERS OFFICE

2019 Snow truck Build

The Goal

- Recycle/ Reuse current equipment
- Extend life of older trucks
- Better control of the process
- accountability of the build
- Save money!

Before & After



New Western Star Chassis

2002 International with Muni-Body





New truck with refurbished Munibody

Older truck with new dump body



Logistics of the build

- Secure order of new trucks
- Select older truck for bed exchange
- After snow & Ice, replace conveyor chains and bearings of old Muni-Bodies
- Remove old Muni-bodies from International Chassis
- Remove Liquid tanks
- Adjust Cab protector for new trucks
- Weld and repair bed, prep for body shop
- Send beds for sandblasting and repaint

- Prep and repair old chassis for sand blast and paint
- Send painted old truck to Beamer's for new Construction beds
- Upon delivery of new Trucks install :
 - Hydraulics
 - Lights
 - Bed
 - plow & frame



Removal of Muni-Body from old truck









For safety and to save our new paint job. We created a Bed Sling

Repair and refurbish old beds



Replace conveyor chains and bearings



Adjust cab protector for new Western Star Chassis

Prep and repair old chassis





Replaced valve body box

This box was made in-house

Before body shop







Muni-Body after sandblasting







After painting









Trucks after paint









New Trucks arrived



Hydraulic system install





Attach hitch plate & bed hinges






Plow & plow lights



ECCO plow lights




Setting the Bed








Bed Hydraulics



Adding slides to our auger allows us to work on the salt delivery , without having to completely remove it.




We cut removable pockets for quick disconnects.





Rear camera & Vibrator





Liquids




Liquid system original with bed , with new plumbing and a few tweeks.





To achieve a good slurry mix , the salt will be treated as soon as it comes off the conveyor. Then mixed by tines attached to auger, while continually being treated till it is dropped to spinner



Last step before mud flaps is lights



Old trucks get a new life







